

P.O.BOX 2882, Windhoek

Tel: + 264 61 283 5100, Fax +264 61 283 5259

Web address: www.fic.na

E-mail address: helpdesk@fic.na

MONTHLY STATISTICAL REPORT: FEBRUARY 2021

1. Incoming Reports

Table 1: Reports Received

•				
	Feb-21	Jan-21	Feb-20	Total ¹
AIFs ²	91	79	54	2,770
CBMCRs ³	0	0	1	105
CTRs⁴	3,462	3,769	4,941	432,141
EFTs ⁵	58,833	46,879	48,693	4,967,618
IFTs ⁶	166,673	188,085	91,302	5,950,940
SARs ⁷	28	16	18	1,077
STRs ⁸	117	80	105	7,967

Reporting Institutions when compared to the previous month.

However, the number of CTRs and IFTs filed during the period under

review has dropped when compared to January 2021.

STRs⁸

117

80

105

7,967

The current reporting period has seen an increase in the volumes of AIFs, EFTs, SARs and STRs received from Accountable and

Table 2: Requests for Information

	Feb-21	Jan-21	Feb-20	Total
IRDs ⁹	10	4	1	438
IRIs ¹⁰	1	0	0	67

A total of 10 IRDs were received during February 2021, an increase from 4 IRDs received during January 2021. Thus far, a total of 505 requests have been received by the FIC since inception.

2. Classification of Reports

¹ Total reports received since inception;

² AIF: Additional Information File;

³ CBMCR: Cross Border Movement of Cash Report;

⁴ CTR: Cash Transaction Report;

⁵ EFT: Electronic Funds Transfer;

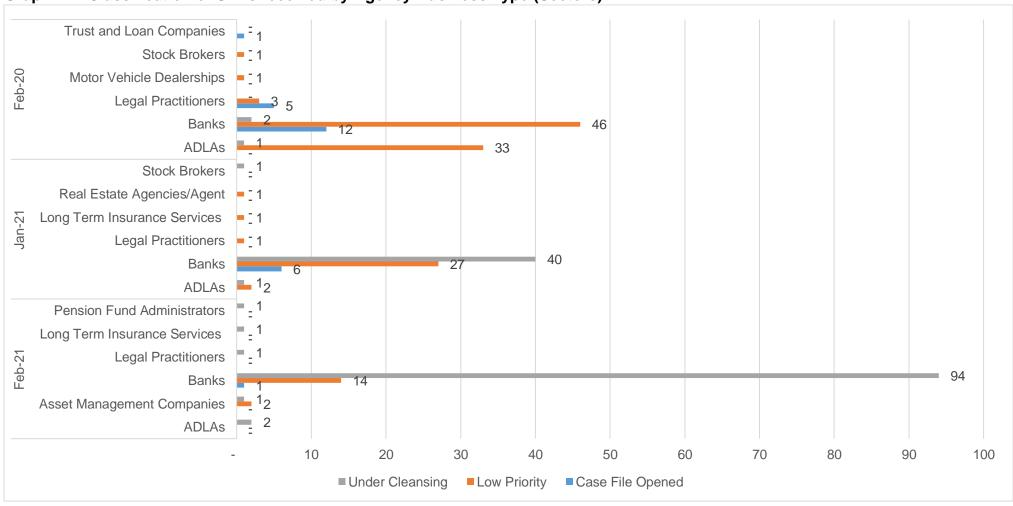
⁶ IFT: International Funds Transfer;

⁷ SAR: Suspicious Activity Report;

⁸ STR: Suspicious Transaction Report;

⁹ IRD: Incoming Request-Domestic; and

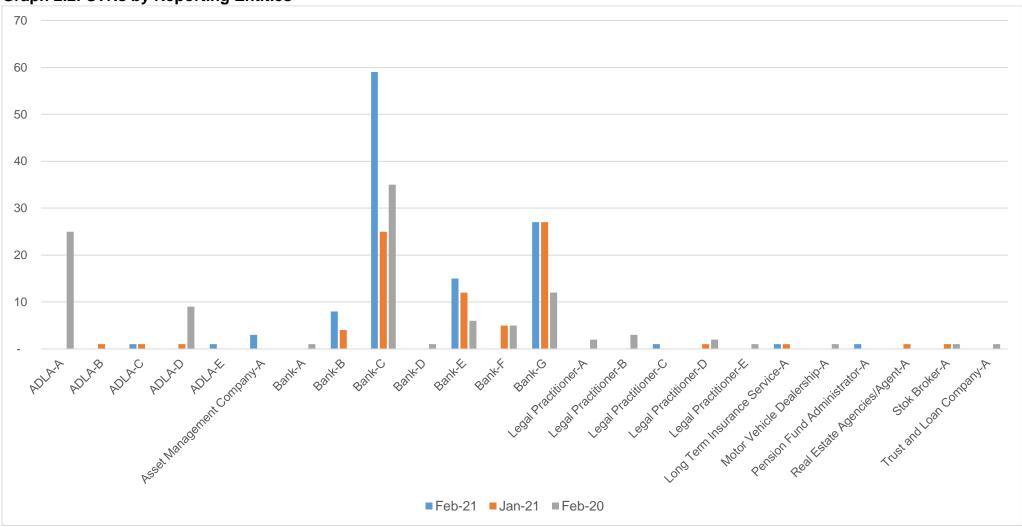
¹⁰ IRI: Incoming Request-International



Graph 2.1: Classification of STRs received by Agency Business Type (Sectors)

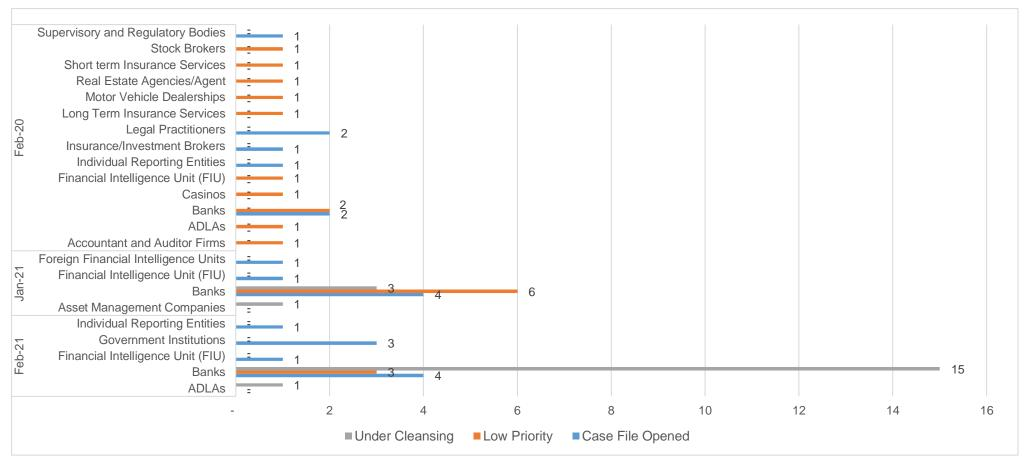
The chart above shows that the total number of STRs received in February 2021 increased to 117 STRs from 80 and 105 STRs received in January 2021 and February 2020 respectively. Further, from all the STRs received in February 2021, only 1 was escalated for further analysis, while 16 were classified as 'low priority' and 100 such reports were still under cleansing at the time of reporting. The banking sector continues to file the most STRs nationally.

Graph 2.2: STRs by Reporting Entities



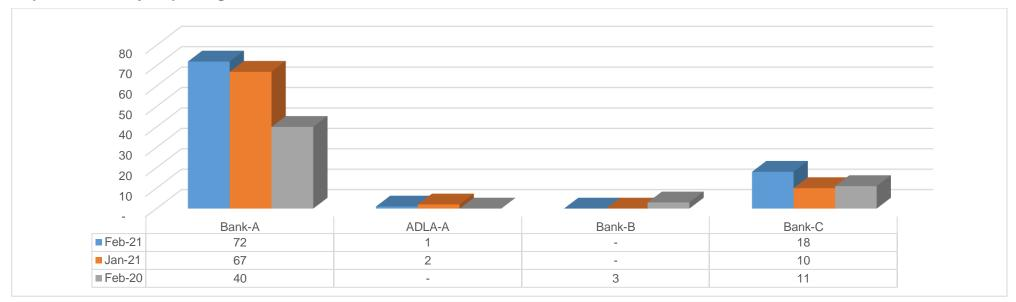
During the period under review, Bank-C filed the majority of STRs (59 STRs). This was followed by Bank-G with 27 STRs and then Bank-E filing a total of 15 STRs.

Graph 2.3: Classification of Suspicious Activity Reports (SARs) received by Agency Business Type (Sectors)



A total of 28 SARs were received during February 2021. This is a significant increase from 16 and 18 SARs received in January 2021 and February 2020 respectively. Further, from all the SARs received in February 2021, 9 SARs were escalated for further analysis while 3 were classified as 'low priority' and 16 were still under cleansing at the time of reporting.

Graph 2.4: AIFs by Reporting Entities



In February 2021, the FIC received a total of 91 AIFs from four Accountable and Reporting Institutions, with 99% of these reports emanating from banking sector.

3. Analysis

Table 3: Reports Under Analysis

	Feb-21	
Cases	342	
IRDs	85	
IRIs	1	

Table 4: Reports Set-Aside

	Feb-21	Jan-21	Feb-20	Total
Cases	0	3	0	110
IRDs	0	0	0	4
IRIs	0	0	0	0
SARs	0	0	0	9
STRs	1	12	0	97

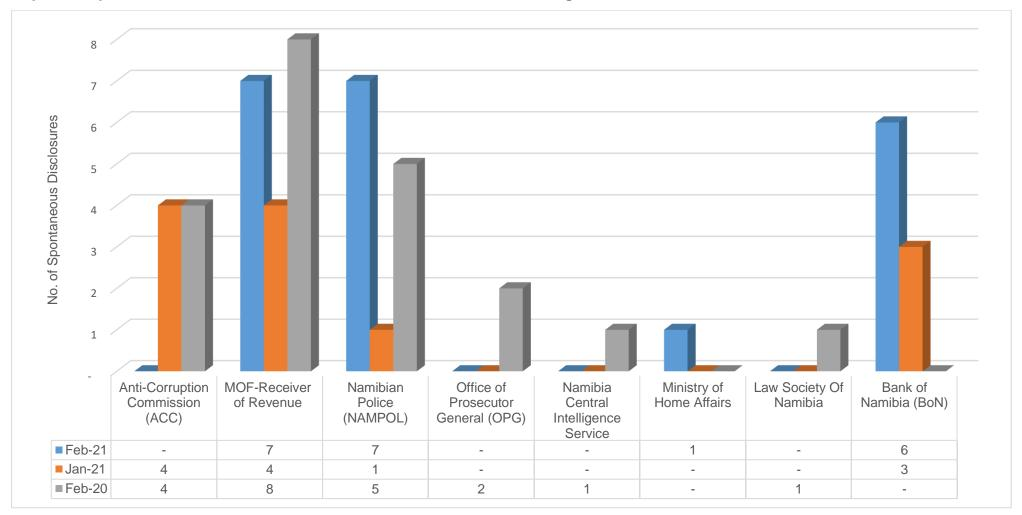
Table 5: Reports set on Low Priority

	Feb-21	Jan-21	Feb-20	Total
Cases	3	2	0	359
IRDs	0	1	0	6
IRIs	0	0	0	1
SARs	34	21	3	654
STRs	297	109	13	5,626

In the period under review, 342 Cases, 85 IRDs and 1 IRI were still under analysis. Only 1 STR was set aside during the period under review. A total of 297 STRs were classified as 'low priority', an increase from 109 and 13 STRs classified as such during January 2021 and February 2020 respectively. To date, the total number of SARs and STRs classified as 'low priority' amounts to 654 and 5,626 reports respectively.

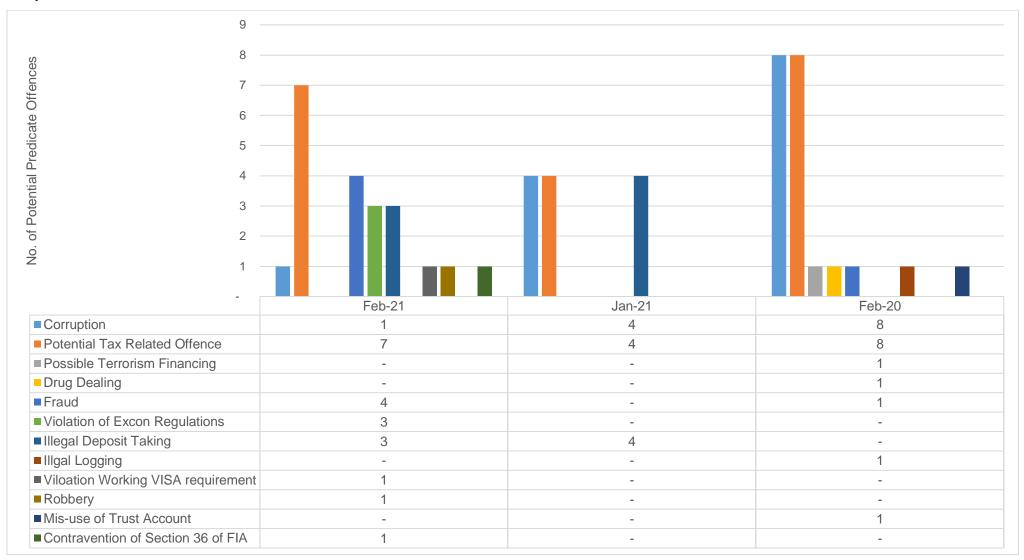
4. Disclosures

Graph 4.1: Spontaneous Disclosures disseminated to Law Enforcement Agencies/relevant Authorities



In the period under review, the FIC disseminated 21 Spontaneous Disclosures (SDs) to Law Enforcement Agencies (LEAs) and relevant Authorities. The Namibian Police and Ministry of Finance - Receiver of Revenue received most of the disseminations (7 SDs each).

Graph 4.2: Potential Predicate Offences



Overall, there was a total of 21 potential predicate offences recorded in February 2021. Potential tax related offences and Fraud featured as the leading Money Laundering predicate offences during the period under review.

5. Referrals and Account Restrictions

Table 6: Referrals received per division

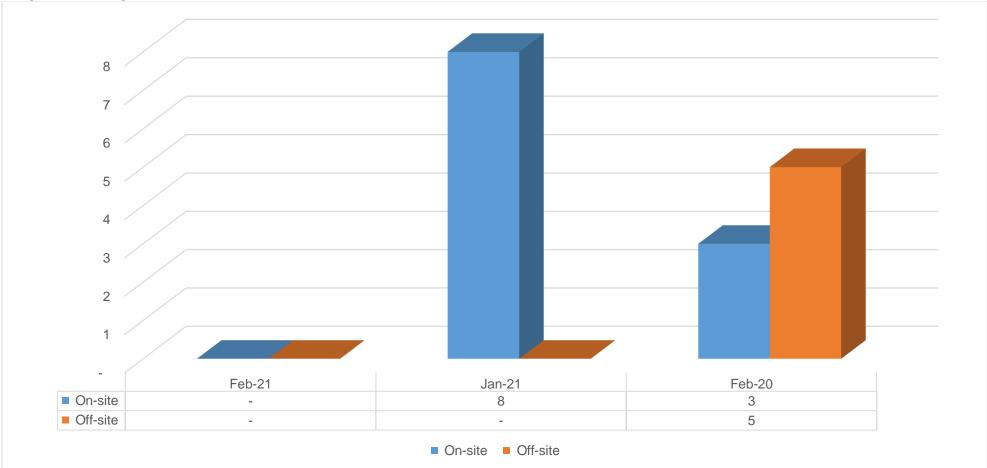
	No. of Referrals
a) Financial Investigations & Analysis	0
b) Compliance Monitoring & Supervision	1
c) Legal, Policy & Enforcement	0
d) Strategic Analysis	0

Table 7:	Monitoring	& Intervention	Orders	issued
----------	------------	----------------	---------------	--------

	Issued	0
a) Monitoring Orders	No. of Account(s)	0
	Amount (NAD)	0.00
b) Intervention Orders	Issued	0
b) Intervention Orders	No. of Account(s)	0
	Amount (NAD)	0.00

6. Compliance Assessment Activities

Graph 6.1: Compliance assessment activities



During the period under review, there was no FIA compliance assessment activities conducted as supervisory efforts were committed to other related matters such as awareness activities, finalization of the NRA report etc.

Graph 6.2: Registrations and Trainings of Accountable and Reporting Institutions with the FIC



Training and registration are essential to supervisory activities as such enhances compliance behavior. Registration of institutions with the FIC enhances supervisory effectiveness as it enables ease with which communications and reports flow between the FIC and registered entities. In February 2021, there were no registrations, nor training activities conducted.